## Hydrogen-Powered Vehicle Stocks

SCS Investment Club

January 2021

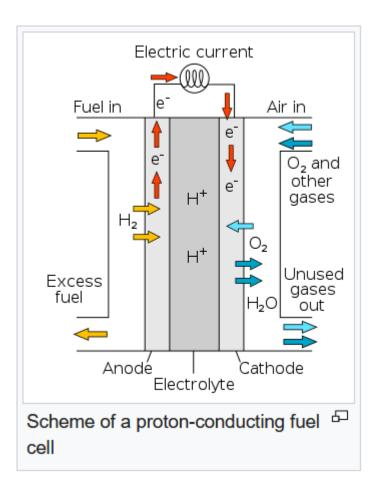
### Assignment

 Norm will do a study of hydrogen-powered vehicles for next meeting

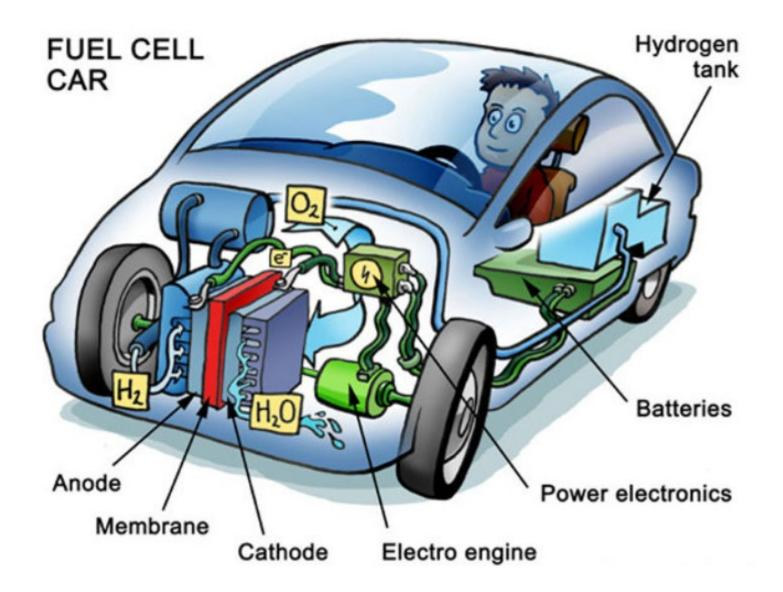
### What is a Hydrogen-Powered Vehicle?

- <u>https://en.wikipedia.org/wiki/Hydrogen\_vehicle</u>
- A hydrogen vehicle is a <u>vehicle</u> that uses <u>hydrogen fuel</u> for <u>motive</u> <u>power</u>. Hydrogen vehicles include hydrogen-fueled <u>space rockets</u>, as well as <u>automobiles</u> and other transportation vehicles.
- The power plants of such vehicles convert the <u>chemical energy</u> of hydrogen to <u>mechanical energy</u> either by burning hydrogen in an <u>internal combustion engine</u>, or, more commonly, by reacting hydrogen with oxygen in a <u>fuel cell</u> to power <u>electric motors</u>.
- Widespread use of hydrogen for fueling transportation is a key element of a proposed <u>hydrogen economy</u>.<sup>[2]</sup>
- As of 2019, there are three models of hydrogen cars publicly available in select markets: the <u>Toyota Mirai</u>, the world's first mass produced dedicated fuel cell electric vehicle, the <u>Hyundai</u> <u>Nexo</u>, and the <u>Honda Clarity</u>. Several other companies are working to develop hydrogen cars.

### Fuel Cell schematic



• There are many types of fuel cells, but they all consist of an <u>anode</u>, a <u>cathode</u>, and an electrolyte that allows ions, often positively charged hydrogen ions (protons), to move between the two sides of the fuel cell. At the anode a catalyst causes the fuel to undergo oxidation reactions that generate ions (often positively charged hydrogen ions) and electrons. The ions move from the anode to the cathode through the electrolyte. At the same time, electrons flow from the anode to the cathode through an external circuit, producing direct current electricity. At the cathode, another catalyst causes ions, electrons, and oxygen to react, forming water and possibly other products





#### Electric Motor

Propels the vehicle much more quietly, smoothly, and efficiently than an internal combustion engine and requires less maintenance

#### **Fuel Cell Stack**

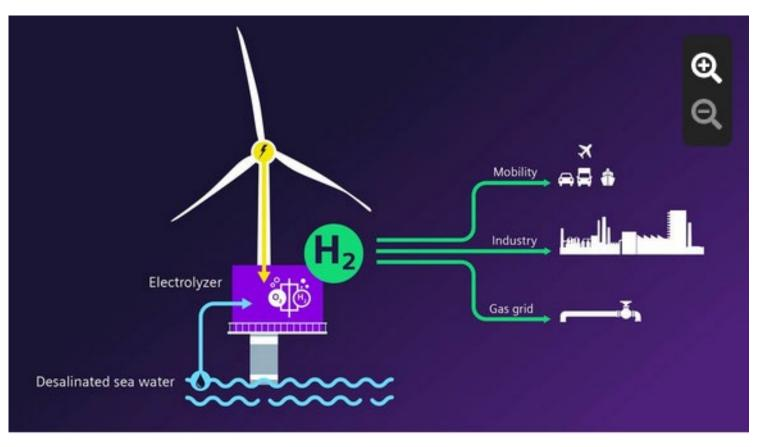
Converts hydrogen gas and oxygen into electricity to power the electric motor

Stores energy generated from regenerative braking and provides supplemental power to the electric motor

Vehicle image courtesy of American Honda Motor Co., Inc.

# Siemens Energy, Gamesa plan 'game-changing' hydrogen solution

By Jack Burke | 13 January 2021



https://www.dieselgasturbine.com/news/Siemens-Energy-Gamesa-plan-game-changing-hydrogen-solution/

### Total, Engie developing 'green' hydrogen plant

Dy Jack Durko, L. 12, January 2021



https://www.dieselgasturbine.com/news/Total-Engie-developing-green-hydrogen-plant/

### Hydrogen-powered train planned for Scotland

By Jack Burke | 12 January 2021



Ballard announces order for modules to power Scotland's first fuel cell-powered train.

https://www.dieselgasturbine.com/news/Hydrogen-powered-train-planned-for-Scotland/

### Approach

- Google Search
  - hydrogen powered vehicles
  - Hydrogen power
  - Fuel cells
  - Alternative energy stocks
- From stocks listed:
  - Went to web sites for public information
  - Morningstar and Value Line reports if available
  - Fidelity research reports if available
  - Manifest Investing and Yahoo recommendations
  - Better Investing SSGs
  - Toolkit 6 strawman portfolio

### Google Search – Barrons (alternate power)

Company / Ticker	Recent Price	Market Cap (bil)	Trailing Revenue (mil) *	Trailing Ebitda (mil)*	EV/Revenue*
Air Products and Chemicals / APD	\$295.51	\$65.3	\$8,819	\$3,417	7.6
Cummins / CMI	190.26	28.1	22,578	3,479	1.4
Plug Power / PLUG	8.95	2.9	246	-14	13.3
Ballard Power Sys / BLDP	18.10	4.4	114	-23	34.3
Bloom Energy / BE	18.71	2.3	741	-48	3.9

\* Adjusted. Last four quarters.

### Google Search: Motley Fool

### Why Fuel Cell Stocks Were Rising Today

The coronavirus stimulus bill has a green energy kicker.

2,139 followers



Rich Smith (TMFDitty)
 Dec 22, 2020 at 12:16PM
 Author Bio

#### What happened

Follow @RichSmithFool

Two of the biggest names in <u>hydrogen fuel cells</u>, **Plug Power** (<u>NASDAQ:PLUG</u>) and **Bloom Energy** (<u>NYSE:BE</u>), both gained on Monday, and Tuesday is seeing continued momentum for both, with a third fuel cell stock, **FuelCell Energy** (<u>NASDAQ:FCEL</u>), joining the party this morning. As of 10:15 a.m. EST today, Plug shares were up 11.1%, Bloom 12.3%, and FuelCell 16.7%.

Meanwhile, peer Ballard Power Systems (NASDAQ:BLDP) had a 7.7% gain.



### Google Search - Yahoo

The 6 hydrogen stocks powering the next generation of travel here represent the companies that are pioneering the next big move in energy.

- Air Products & Chemicals (NYSE: APD)
- Bloom Energy (NYSE:BE)
- Ballard Power Systems (NASDAQ: BLDP)
- Cummins (NYSE:CMI)
- FuelCell Energy (NASDAQ:FCEL)
- Plug Power (NASDAQ:PLUG)

Air Products & Chemicals (APD)

## Google Search – Forbes/Trefis

#### Hydrogen Economy Stocks

Average Portfolio Return of 83% Since 12/31/2017 vs. 38% for S&P 500 (as of 12/24/2020)

Individual Stock Returns Since 2017:

- 1) Sunpower (SPWR): 398% (chart, 10-k)
- 2) <u>Air Products and Chemicals (APD)</u>: 61% (chart, 10-k)
- 3) First Solar (FSLR): 43% (chart, 10-k)
- 4) Cummins (CMI): 27% (chart, 10-k)
- 5) Bloom Energy (BE): 22% (chart, 10-k)
- 6) FuelCell Energy (FCEL): -54% (chart, 10-k)

#### YTD Returns:

- Individual Stock Returns YTD:
- 1) Sunpower (SPWR): 438% (chart, 10-k)
- 2) FuelCell Energy (FCEL): 274% (chart, 10-k)
- 3) Bloom Energy (BE): 269% (chart, <u>10-k</u>)
- 4) First Solar (FSLR): 72% (chart, 10-k)
- 5) Cummins (CMI): 26% (chart, 10-k)
- 6) Air Products and Chemicals (APD): 13% (chart, 10-k)

Portfolio Performance Since 2017 Average Return: 83% | Median Return: 35%

Performance For Benchmarks S&P500: 38% | Dow Jones 30: 22% NASDAQ: 82% | NASDAQ-100: 98%

<u>Portfolio Performance YTD</u> Average Return: 182% | Median Return: 171%

Performance For Benchmarks

S&P500: 14% | Dow Jones 30: 5.9% NASDAQ: 41% | NASDAQ-100: 45%

### Manifest Investing Mock Dashboard

#### My Dashboards: Hydrogen Powered Vehicle Stocks

For SCSIC January 2021 meeting

											12/	24/2020
Company	Symbol	Shares	Price	Value	% of Total	Growth	Proj P/E	Proj Yield	Fin Str	EPS Stab	Qity	PAR
Air Products & Chem	APD	10.00	\$266.25	\$2,662.50	40.9%	7.2%	25.0	2.0%	100%	70	100	7.4%
Cummins Inc.	CMI	10.00	\$224.22	\$2,242.20	34.4%	3.6%	15.0	2.3%	77%	97	78	1.3%
First Solar, Inc.	FSLR	10.00	\$101.83	\$1,018.30	15.6%	5.9%	16.0	0.0%	31%	35	45	1.8%
Ballard Power*	BLDP	10.00	\$23.48	\$234.80	3.6%	11.8%	30.0	0.0%	0%	3	18	-49.5%
Sunpower	SPWR	10.00	\$30.04	\$300.40	4.6%	0.5%	41.0	0.0%	3%	5	5	-10.4%
	BE	10.00										
FuelCell Energy, Inc.	FCEL	10.00	\$2.19	\$21.90	0.3%							
Plug Power, Inc.	PLUG	10.00	\$2.85	\$28.50	0.4%							
Averages	\$6,508.60		5.6%	21.0	1.6%	73%	68	76.0	1.5%			

Edit 🚽

### Yahoo – Mock Portfolio

+ Add Symbol       It Reorder       Currency in USD         Symbol       Last change       Chage       Chg currency       Market Time       Volume       Shares       Avg Vol (3m)       Day Range       52-Wk Range       Day Chart       Market Cape         APD       266.25       +2.24       +0.85%       USD       4:00PM EST       830,978       -       1.232M       265.00       268.98       167.43       327.99       -       58.854B         CMI       224.22       +0.68       +0.30%       USD       4:00PM EST       490,898       -       1.066M       22.04       225.73       101.03       244.67       -       33.186B         PLUG       36.14       +0.45       +1.26%       USD       4:00PM EST       39.794M       -       34.183M       34.72       37.11       2.53       37.11       M	Summary	My Holdi	ings I	Fundamenta	ls Perf	formance 🔒	Characteri	istics 🔒	Risk An	alysis 🔒	+ Create Ne	ew View			
Symbol       Price       Change       Currency       Market Time       Volume       Shares       Cam       Day Range       S2-Wk Range       Day Chart       Cap v         APD       266.25       +2.24       +0.85%       USD       4:00PM EST       830,978       -       1.232M       265.00       268.98       167.43       327.99	+ Add Symbo	I J† F	Reorder	Currenc	y in USD										
CMI       224.22       +0.68       +0.30%       USD       4:02PM EST       490,898       -       1.066M       222.04       225.73       101.03       244.67       33.186B         PLUG       36.14       +0.45       +1.26%       USD       4:00PM EST       39.794M       -       34.183M       34.72       37.11       2.53       37.11       15.02B         FSLR       101.83       -3.33       -3.17%       USD       4:00PM EST       2.914M       -       3.161M       101.34       109.09       28.47       109.09       10.792B         BLDP       23.48       +0.77       +3.41%       USD       4:00PM EST       7.071M       -       4.694M       22.49       23.61       6.71       23.62       101.792B         SPWR       30.04       -0.61       -1.99%       USD       4:00PM EST       7.625M       -       8.962M       29.64       31.89       2.64       32.19       5.112B         BE       30.59       +0.27       +0.89%       USD       4:00PM EST       58       6.946M       29.13       31.06       3.00       31.45       101.74       5.084B	Symbol		Change	Chg %	Currency	Market Time	Volume	Shares	-		Day Range		52-Wk Range	Day Chart	
PLUG       36.14       +0.45       +1.26%       USD       4:00PM EST       39.794M       -       34.183M       34.72       37.11       2.53       37.11       4.00PM       15.02B         FSLR       101.83       -3.33       -3.17%       USD       4:00PM EST       2.914M       -       3.161M       101.34       109.09       28.47       109.09       10.792B         BLDP       23.48       +0.77       +3.41%       USD       4:00PM EST       7.071M       -       4.694M       22.49       23.61       6.71       23.62       4.00PM       6.596B         SPWR       30.04       -0.61       -1.99%       USD       4:00PM EST       7.625M       -       8.962M       29.64       31.89       2.64       32.19       5.112B         BE       30.59       +0.27       +0.89%       USD       4:00PM EST       58       -       6.946M       29.13       31.06       3.00       31.45       4.00PM       5.084B		266.25	+2.24	+0.85%	USD	4:00PM EST	830,978	-	1.232M	265.00	268.98	167.43	327.89	-	58.854B
FSLR       101.83       -3.33       -3.17%       USD       4:00PM EST       2.914M       -       3.161M       101.34       109.09       28.47       109.09       10.792B         BLDP       23.48       +0.77       +3.41%       USD       4:00PM EST       7.071M       -       4.694M       22.49       23.61       6.71       23.62       Image: Marrie M	СМІ	224.22	+0.68	+0.30%	USD	4:02PM EST	490,898	-	1.066M	222.04	225.73	101.03	244.67	*	33.186B
BLDP       23.48       +0.77       +3.41%       USD       4:00PM EST       7.071M       -       4.694M       22.49       23.61       6.71       23.62       ////////////////////////////////////	PLUG	36.14	+0.45	+1.26%	USD	4:00PM EST	39.794M	-	34.183M	34.72	37.11	2.53	37.11	Manna	15.02B
SPWR       30.04       -0.61       -1.99%       USD       4:00PM EST       7.625M       -       8.962M       29.64       31.89       2.64       32.19       5.112B         BE       30.59       +0.27       +0.89%       USD       4:00PM EST       58       -       6.946M       29.13       31.06       3.00       31.45       5.084B	FSLR	101.83	-3.33	-3.17%	USD	4:00PM EST	2.914M	-	3.161M	101.34	109.09	28.47	109.09	how	10.792B
BE 30.59 +0.27 +0.89% USD 4:00PM EST 58 - 6.946M 29.13 31.06 3.00 31.45 5.084B	BLDP	23.48	+0.77	+3.41%	USD	4:00PM EST	7.071M	-	4.694M	22.49	23.61	6.71	23.62	forman	6.596B
		30.04	-0.61	<b>-1.99</b> %	USD	4:00PM EST	7.625M	-	8.962M	29.64	31.89	2.64	32.19	home	5.112B
<b>FCEL 13.42 +2.68 +24.90%</b> USD 4:00PM EST 173.722M - 55.282M 11.43 13.91 0.84 13.91 4.327B	BE	30.59	+0.27	+0.89%	USD	4:00PM EST	58	-	6.946M	29.13	31.06	3.00	31.45	M. Maria	5.084B
	FCEL	13.42	+2.68	+24.90%	USD	4:00PM EST	173.722M	-	55.282M	11.43	13.91	0.84	13.91	hanne	4.327B

### Fidelity – Mock Portfolio

#### Watch List

Download Data | Format For Printing | Help/Glos

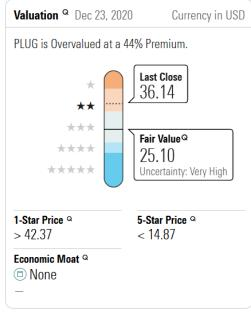
F	Recently Viewed Stocks       Watch List       Own       As of 12/24/2020 7:56 AM ET       Refresh       Y Watch Closely       Alert Sett												
List	: H2	powered	d vehicles 🛛 📉 New Watch Li	st   Edit Wat	tch List   De	elete Watch	n List			,	View Bas	ic	
	۲	<u>Symbol</u>	Name	Notebook	<u>Last</u> <u>Trade</u>	<u>Change</u> <u>Since</u> <u>Close</u>	<u>Change</u> <u>Since</u> <u>Close (%)</u>	<u>Day</u> <u>High</u>	<u>Day</u> Low	<u>Volume</u>	<u>52Wk</u> <u>High</u>	52Wk Low	
		APD	AIR PRODUCTS AND CHEMICALS INC		\$266.25	+\$2.24	+0.85%	\$268.98	\$265.00	0	\$327.89	\$167.43	
		CMI	CUMMINS INC	=2	\$224.22	+\$0.68	+0.30%	\$225.73	\$222.04	1	\$244.67	\$101.025	
		PLUG	PLUG POWER INC	=2	\$36.14	+\$0.45	+1.26%	\$37.11	\$34.68	18,476	\$37.11	<b>\$2.53</b>	
		FSLR	FIRST SOLAR INC	=2	\$101.83	-\$3.33	-3.17%	\$109.09	\$101.34	54	\$109.09	\$28.47	
		BLDP	BALLARD POWER SYSTEMS INC	=2	\$23.48	+\$0.775	+3.41%	\$23.615	\$22.48	8,667	<b>\$23.615</b>	\$6.71	
		SPWR	SUNPOWER CORP	=2	\$30.04	-\$0.61	-1.99%	\$31.89	\$29.64	1,845	\$32.19	\$2.6386	
		BE	BLOOM ENERGY CORP	=2	\$30.59	+\$0.27	+0.89%	\$31.06	\$29.13	973	\$31.45	\$3.00	
		FCEL	FUELCELL ENERGY INC	2	\$13.42	+\$2.675	+24.90%	\$13.91	\$11.43	329,067	\$13.91	\$0.81	
Ū	⇒	Select	Action										

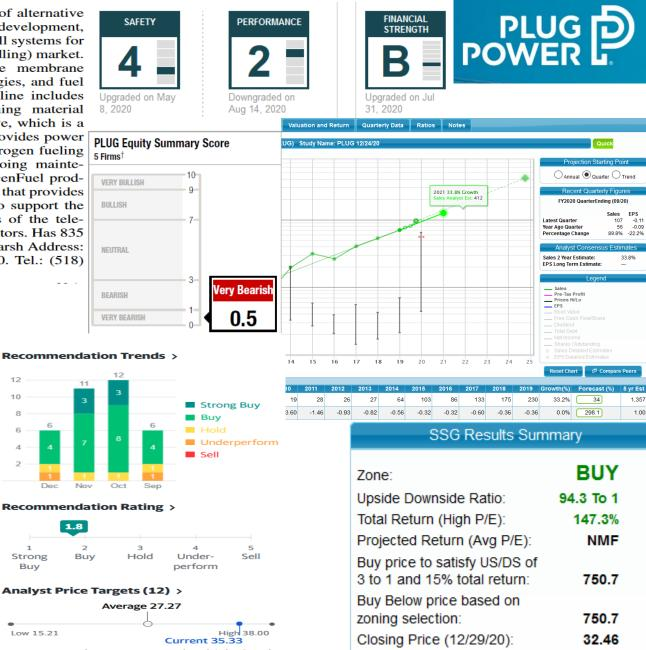
Con	npany	Ticker		Sector   In	dustry	Quality	PAR
Air Produ	cts & Chem	APD		Materials   C	hemicals	100	7.4%
atmospheric (oxyge gases to energy, in worldwide. The co hydrogen, with lead	ducts and Chemicals, In n, nitrogen) and proce dustrial, technology, and ompany is the world's ding positions serving erials, and natural gas	ss (hydrogen, h d healthcare cust s largest suppl the refinery hyd	elium) omers ier of rogen,	about 17,700 er out.; BlackRock, tors, less than Ghasemi. Inc.:	8% of sales; foreign mployees. Vanguard , 8.0%; State Farm M 1% (12/19 Proxy). C DE. Addr.: 7201 H ne: 610-481-4911. Inte	Group owns 8.3% Mutual, 7.1%; office Chairman, Pres. & Iamilton Blvd, Alle	o of shares ers & direc- CEO: Seifi entown, PA
SAFETY			ty Summary	Score Valuation at	nd Return Quarterly Data Ratios	Notes	
1	2 /	8 Firms <sup>†</sup>	9 7	itemi (APD)	Study Name: APD 12/24/20	Latest Or	Quick Projection Starting Point Annual
	Upgraded on Dec Upgra 18, 2020 4, 20	aded on Feb 17 NEUTRAL				Vear App Percenta Sates 2 Y EPS Long	uarter         2.320         2.19           Quarter         2.283         2.27           gge Change         1.6%         -3.5%           alyst Consensus Estimates
Valuation Jul 24, 2020	Currency in USD		- 3-	Bearish		Sale	Legend Tax Profit es Hi/Lo
APD is Undervalued at a 1	3% Discount.	BEARISH VERY BEARI	SH 0	1.1			k Value e Cash Flow/Share dend li Debt Income res Outstanding se Detailed Estimates
		ecommendation T		1'5 1	6 1 <b>7 18 19 20</b> 21	22 23 24 25 Reset	Chart Compare Peers
*	Fair Value	26 27	renus >	012 9,612 4,60		7         2018         2019         2020         Growth(           188         8,930         8,919         8,856         -1.6           1.16         6.59         7.94         8.55         6.1	%)         Forecast (%)         5 yr Est           9%         8.2         13,134           1%         16.7         18.51
***	Uncertainty: Medium	25 4 4 20 3 9 11	20 3	<ul> <li>Strong Buy</li> <li>Buy</li> </ul>		SSG Results Summ	nary
****		101112	9	Underperform	Zone:		HOLD
****	266.25	5 6 13 12	7		Upside Dow	inside Ratio:	2.5 To 1
	R	Dec Nov Oct	Sep		Total Return	n (High P/E):	18.3%
1-Star Price	5-Star Price	2.3				eturn (Avg P/E):	14.4%
> 411.75	< 213.50 Stewardship	1 2 Strong Buy Buy		4 5 Inder- Sell Prform		satisfy US/DS of 15% total return:	254.8
Narrow		nalyst Price Targe		25	Buy Below	price based on	
Trend: Positive	• •	•	erage 307.		zoning sele		254.8
		Low 275.00 Current 265.14	,	High 340.00	Closing Price	e (12/29/20):	268.73

Hydrogen Powered Vehicle Stocks

Company	Ticker	Se	ctor   Industry		Quality	PAR	
Cummins Inc.	CMI	Industrials   Sp	ecialty Industrial Machiner	у	78	1.3%	
utes, and services diese and light-duty truck, be power-generation system products. CMI serves	el engines for t us, auto, and tems, and customers in	esigns, manufactures, distrib- the heavy-duty, medium-duty, industrial markets, electric- engine-related component 190 countries through 600 stributors and through 7,600	he heavy-duty, medium-duty, industrial markets, electric- engine-related component 190 countries through 600 stributors and through 7,600 Has about 61,615 employees. Off. & dir. of mon stock; The Vanguard Group, 8.2% (3/20 proxy). Chairman & CEO: N Thomas dress: 500 Jackson St., Box 3005, Col phone: 812-377-5000. Internet: www.cumm				
SAFETY 2 Upgraded on May 12, 2017 TIMELINESS 3 Downgraded on Nov 1, 2019		H CMI Equity Summary Score 8 Firms <sup>†</sup> VERY BULLISH 9	Valuation and Return Quarteriy Data Study Name: CMI 12/24/20		Recent Q		
Valuation Oct 28, 2020	Currency in USD	3_			EPS Long Term Esti		
CMI is Overvalued at a 19% Premiu	m.	BEARISH 1- VERY BEARISH 0-			Pre-Task Prome     Pre-Task Prome     Pre-Task Prome     Pre-Task Prome     Brock Value     Pre-Cash Flow     Dividend     Total Debt     Net Income	w/Share	
* *** *** *** Fair Val 188.0	22	Recommendation Trends >         25       24       25       26         3       3       3       3       3         20       4       4       6       But	17,334 17,301 19,221 11 8.67 7.91 9.02	20 21 22 23 015 2016 2017 2016 9,110 17,509 20,428 23,7 7,84 8.23 5.97 13. SSG	71 23,571 5.0%	Estimates           c9 Compare Peers           ecast (%)         5 yr Est           -5)         15,134           6.9         14.80	
	inty: Medium	15 Ho	old nderperform	Zone:		OLD	
1-Star Price         5-Star P           > 253.80         < 131.		Dec Nov Oct Sep		Upside Downside Total Return (Hig		9.3%	
Economic Moat Steward	Iship	2.6		Projected Return		4.9%	
Narrow Standa     Trend: Stable	ard	1 2 3 4 Strong Buy Hold Under- Buy perform		Buy price to satis 3 to 1 and 15% to		154.2	
		Analyst Price Targets (17) > Average 243.94 Low 190.00 Current 224.45	• High 289.00	Buy Below price I zoning selection: Closing Price (12		154.2 222.69	
1/15/2021			ed Vehicle Stocks		19	)	

**BUSINESS:** Plug Power, Inc. is a provider of alternative energy technology focused on the design, development, commercialization, and manufacture of fuel cell systems for the industrial off-road (forklift or material handling) market. The company focuses on proton exchange membrane (PEM) fuel cell and fuel processing technologies, and fuel cell/battery hybrid technologies. Its product line includes GenKey, a turn-key solution for transitioning material handling vehicles to fuel cell power; GenDrive, which is a hydrogen fueled PEM fuel cell system that provides power to material handling vehicles; GenFuel, a hydrogen fueling delivery system; GenCare, which is an ongoing maintenance program for GenDrive fuel cells and GenFuel products; and ReliOn, a stationary fuel cell solution that provides scalable and modular PEM fuel cell power to support the backup and grid-support power requirements of the telecommunications, transportation, and utility sectors. Has 835 employees. C.E.O. & President: Andrew J. Marsh Address: 968 Albany Shaker Road, Latham, NY 12110. Tel.: (518) 782-7700. Internet: www.plugpower.com.





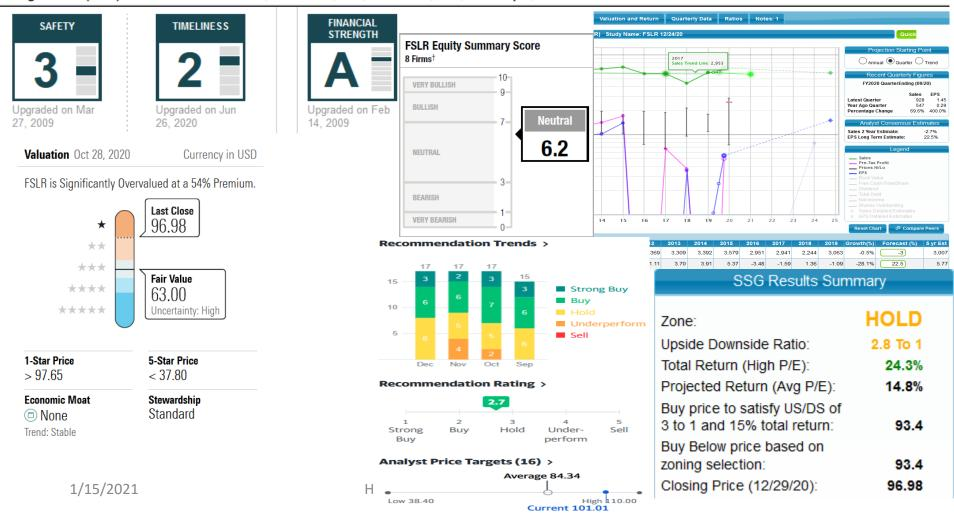
Hydrogen Powered Vehicle Stocks

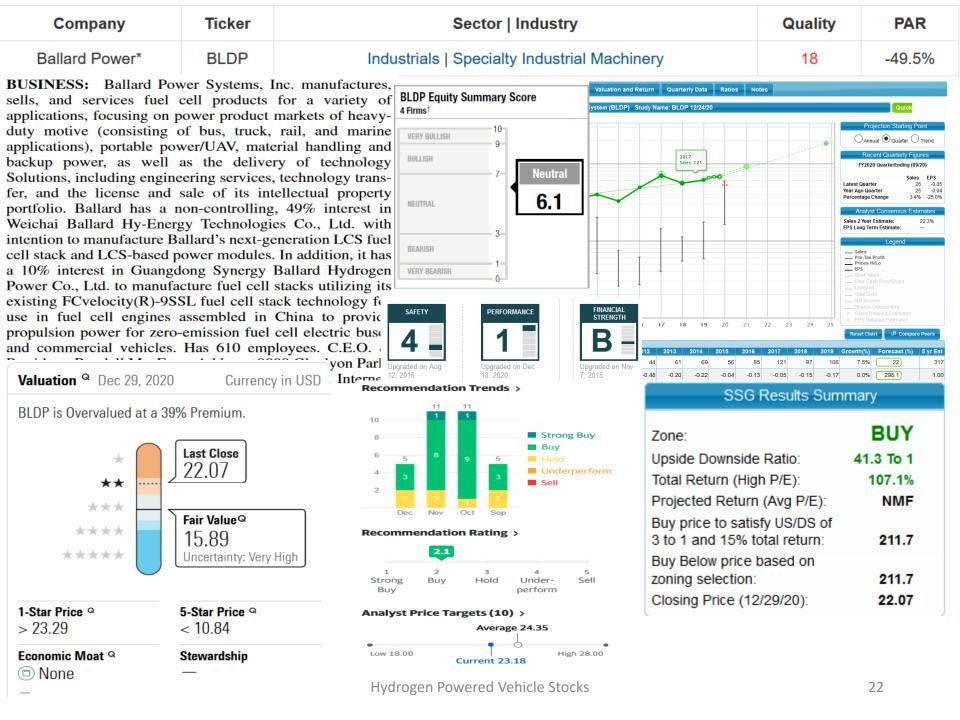
12

8

Company	Ticker	Sector   Industry	Quality	PAR
First Solar, Inc.	FSLR	Technology   Solar	45	1.8%
		tures solar 727 MW; '11, 880 MW; '12 1.9 veryday use. 2.5 GW; '16, 3.1 GW; '17, 2.3	GW; '18, 2.7 GW; '19	5.7 GW. Has

The modules are produced using a proprietary thin-film semiconductor technology that allows for a lower manufacturing cost per watt than traditional crystalline silicon solar modules. Amount of megawatts (MW) of modules sold: '08, 498 MW; '09, 568 MW; '10, 727 MW; '11, 880 MW; '12 1.9 GW; '13, 2.6 GW; '14, 2.9 GW; '15, 2.5 GW; '16, 3.1 GW; '17, 2.3 GW; '18, 2.7 GW; '19, 5.7 GW. Has 6,600 employees. Foreign sales: 13% of '19 total. Lukas Walton owns 21.2% of common; off./dir., less than 1% (4/20 Proxy). CEO: Mark Widmar. Inc.: DE. Address: 350 West Washington St., Tempe, AZ 85281. Tel.: 602-414-9300. Int.: www.firstsolar.com.





Company	Ticker	Secto	or   Industry	Quality	PAR		
Sunpower	SPWR	Techn	ology   Solar	5	-10.4%		
BUSINESS: SunPower Co delivers complete solar solu- financing options) to custo spun off most of manufac Maxeon Solar Technologie the Yieldco, 8point3 Energy	utions (including hard omers in the U.S. an cturing facilities into es; in 6/18 divested	ware, software, and d Canada. In 8/20, a new entity called minority interest in	Acquired Solar Solutions, ees. Total S.A. owned ap 12/29/19. Bought about 1 Chrmn., Pres., & CEO: T. CA 95134. Tel.:408-240-5	d States, 57%; Japan, 5%; rest of world 38% tions, 1/08; SunRay, 2/10. Has 8,400 employ ed approximately 47% of common shares as o out 1.8% more by 2/3/20 (source 2019 10-K) O: T. Werner. Addr.: 77 Rio Robles, San Jose 240-5500. Internet: www.sunpowercorp.com			
SAFETY 5 Downgraded on Dec 15, 2017	SS FINANCIAL STRENGT	T Firms <sup>†</sup>	Summary Score 9 7 8.2	WR 12/24/20	Quick         Projection Starting Font		
Valuation <sup>Q</sup> Dec 29, 2020	Currency in USD	NEUTRAL	3-		EPS Long Term Estimate: Legend Sales Pre-Tas Profit Prices NiLo EPS EPS		
SPWR is Overvalued at a 22%	6 Premium.	BEARISH			Book Value Free Cash Flow/Share DMdend Total Debt Net Income		
		Recommendation Tr	rends > 4 15 16	<b>17 18 19</b> 20 21 22 23	24 25 Reset Chart C Compare Peers		
**2	ast Close 24.73 air Value©	$ \begin{array}{cccccccccccccccccccccccccccccccccccc$	12 3 Strong Buy Buy Hold 7 Underperform Sell 2 2 2 2 2 2 2 2 2 2 2 2 2	2 2013 2014 2015 2016 2017 20 118 2.507 3.027 1.576 2.560 1.872 1. 01 0.70 1.55 -1.39 -3.41 -6.11 - SSG Result			
	20.25	Dec Nov Oct		Zone:	INVALID		
	Incertainty: High	Recommendation R	3 4 5	Upside Downside Ratio: Total Return (High P/E): Projected Return (Avg F	-18.0%		
	Star Price <sup>©</sup> 15.39	Analyst Price Target Average 1	s (13) >	Buy price to satisfy US/E 3 to 1 and 15% total ret			
Economic Moat a St None -	tewardship 	Low 9.00	High 23.40 Current 30.13	Buy Below price based of zoning selection: Closing Price (12/29/20)	4.3		
1/15/2021		Hydrogen Power	ed Vehicle Stocks		20		

**BUSINESS:** Bloom Energy Corporation designs, manufactures, and sells solid-oxide fuel cell systems, or Energy Servers, for on-site power generation. Its power generators or Energy Servers utilize an innovative fuel cell technology. Its solution, the Bloom Energy Server, is a stationary power generation platform built for the digital age and capable of delivering highly reliable, uninterrupted, 24x7 constan 5 Firms<sup>†</sup> power that is also clean and sustainable. The Bloom Energy Server converts standard low-pressure natural gas or bioga into electricity through an electrochemical process withou combustion, resulting in very high conversion efficiencie and lower harmful emissions than conventional fossil fue generation. Some of the industries the company currently serves consist of banking and financial services, cloud

care. Bloon FINANCIAL SAFETY PERFORMANCE 100 compa STRENGTH & President et, San Jose, Downgraded on Downgraded on **Recommendation Trends** > Nov 20, 2020 Nov 6, 2020 9 Valuation <sup>Q</sup> Dec 29, 2020 Currency in USD 8 BF is Overvalued at a 9% Premium. 6 4 2  $\star$ Last Close \*\* 27.82 Dec \*\*\* Recommendation Rating > Fair Value<sup>Q</sup> \*\*\*\* 25.51 1 \*\*\*\* Uncertainty: Very High Strong Buy Analyst Price Targets (8) > 1-Star Price Q 5-Star Price Q > 46.31< 14.05 Low 5.00 Economic Moat Q Narrow



<ul> <li>SSG Results Summary</li> </ul>	1
---	---

Zone:	BUY
	834.1 To
Upside Downside Ratio:	1
Total Return (High P/E):	277.0%
Projected Return (Avg P/E):	NMF
Buy price to satisfy US/DS o 3 to 1 and 15% total return:	f 5,301.4
Buy Below price based on	
zoning selection:	5,301.4
Closing Price (12/29/20):	27.82

#### Hydrogen Powered Vehicle Stocks

Average 21.94

VERY BULLISH

BULLISH

NEUTRAL

VERY BEARISH

Oct

2

Buy

2.8

з

Hold

Sen

Strong Buy

Underperform

5

Sell

High 32.00

Current 30.30

Buy Hold

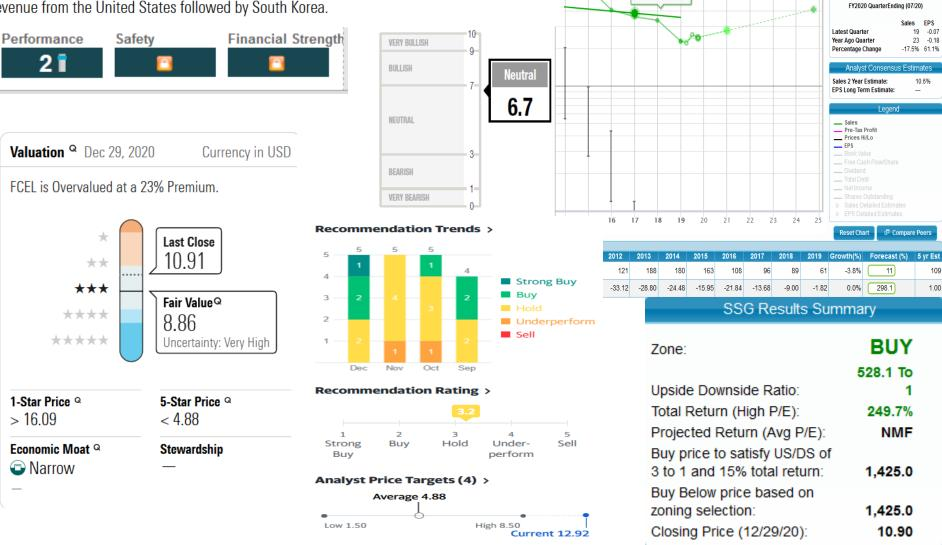
Sell

4

Under-

perform

FuelCell Energy Inc is a fuel-cell power company. FuelCell designs manufactures, sells, installs, operates, and services fuel-cell products, which efficiently convert chemical energy in fuels into electricity through a series of chemical reactions. It serves various industries such as Industrial, Wastewater treatment, Commercial and Hospitality, Data centers and Communications, Education and Healthcare, and others. Geographically, the company generates a majority of its revenue from the United States followed by South Korea.



Quarterly Data

Ratios Notes

aluation and Return

CEL) Study Name: FCEL 12/24/20

2017

Sales Trend Line: 102

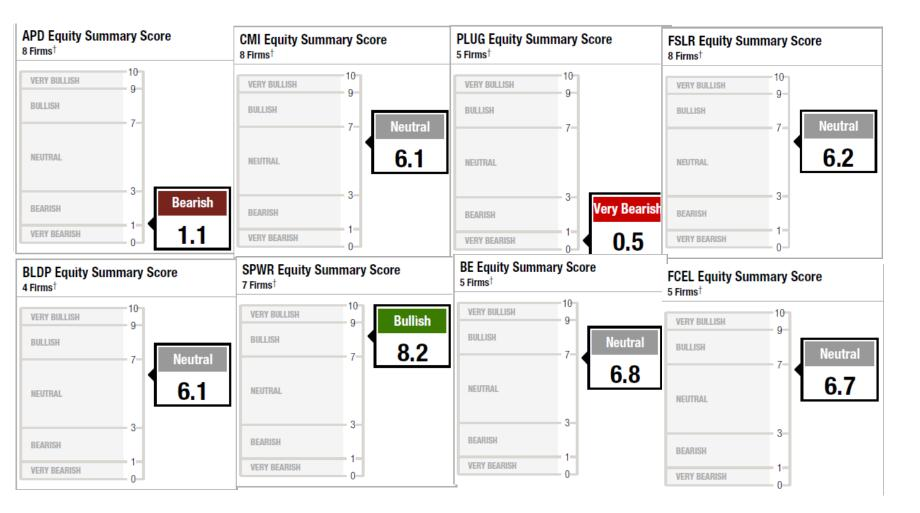
Quick

Projection Starting Point

Annual Oquarter O Trend

Recent Quarterly Figures

### **Research Ratings**



### Yahoo Finance Analysts



### Better Investing Mock Portfolio

H2 POWERED VEH STKSF :: Summary Report :: 12/30/2020

							0	0				
Ticker	Company	Price Date	Price	Shares	Total Value	% of Portfolio	Current PE	Buy Below	Sell Above	US/DS	% Tot Ret	Rec
APD	Air Products & Chemi	12/29/2020	268.73	10.0	2,687.30	38.0	31.4	254.80	467.40	2.5	18.3	Hold
BLDP	Ballard Power System	12/29/2020	22.07	10.0	220.70	3.1	NMF	211.70	630.50	41.3	107.1	Buy
BE	Bloom Energy	12/29/2020	27.82	10.0	278.20	3.9	NMF	5301.40	15899.20	834.1	277.0	Buy
CMI	Cunnins	12/29/2020	222.69	10.0	2,226.90	31.5	21.0	154.20	260.50	0.7	9.3	Hold
FSLR	First Solar	12/29/2020	96.98	10.0	969.80	13.7	46.4	93.40	223.30	2.8	24.3	Hold
FCEL	FuelCell Energy	12/29/2020	10.91	10.0	109.10	1.5	NMF	1425.00	4274.60	527.9	249.6	Buy
PLUG	Phg Power	12/29/2020	32.46	10.0	324.60	4.6	NMF	750.70	2250.00	94.3	147.3	Buy
SPWR	SunPower	12/29/2020	24.73	10.0	247.30	3.5	35.3	4.30	7.50	Invalid	-18.0	Invalid

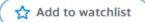
Portfolio Total Value \$7,063.90 Portfolio dollar-weighted average US/DS: Invalid %Total Return: 37.5

### My Recommendation

- It will take massive funding from Governments to make this technology profitable
- Biden administration has committed to eliminate fossil fuels so this sector will grow
- Hydrogen supply or fuel cell infrastructure does not now exist
- To invest broadly in the sector consider ICLN GLOBAL CLEAN ENERGY ETF

iShares Global Clean Energy ETF (ICLN)

NasdaqGM - NasdaqGM Real Time Price. Currency in USD



### **27.66** -0.27 (-0.97%) **28.00** +0.34 (1.23%)

At close: December 29 4:00PM EST

Before hours: 5:42AM EST

Summa	ry Chart	Conversations	Historical Data	Profile	Options	Holdings	Performance	Risk	
	Portfolio (	Composition (%	)	00.00%	_	y Holdings	i		
Stocks				99.60%	Average	:			ICLN
Bonds				0.00%	Price/E	Earnings			32.29
					Price/E	Book			3.75
	Top 10 Hold	ings (48.42% of To	otal Assets)				Ge	et Quotes for Top Holdings	
	Name						Symbol	% Assets	
	Plug Power Inc						PLUG	5.73%	
	Meridian Energ	y Ltd					MEL.NZ	5.18%	
	Enphase Energy	/ Inc					ENPH	5.08%	
	Siemens Games	a Renewable Energy SA	Ą				SGRE.BC	4.85%	
	Verbund AG						VER	4.74%	
	Vestas Wind Sy	stems A/S					VWS	4.71%	
	First Solar Inc						FSLR	4.69%	
	Orsted A/S						ORSTED	4.62%	
	Contact Energy	Ltd					CEN.NZ	4.56%	
	Xinyi Solar Holo	lings Ltd					00968	4.26%	

### References

- 1. <u>https://www.yahoo.com/now/6-hydrogen-stocks-</u> <u>buy-next-185147707.html</u>
- 2. <u>https://www.fool.com/investing/2016/11/28/shou</u> <u>ld-you-invest-in-a-fuel-cell-stock.aspx</u>
- 3. <u>https://www.forbes.com/sites/greatspeculations/2</u> 020/12/14/bloom-cummins-first-solar-stocks-toplay-the-hydrogen-economy/?sh=4565759c2438
- 4. <u>https://www.fool.com/investing/2020/12/22/why-</u> fuel-cell-stocks-were-rising-today/
- 5. <u>https://www.barrons.com/articles/hydrogen-</u> <u>stocks-have-hit-bubble-territory-51595623974</u>